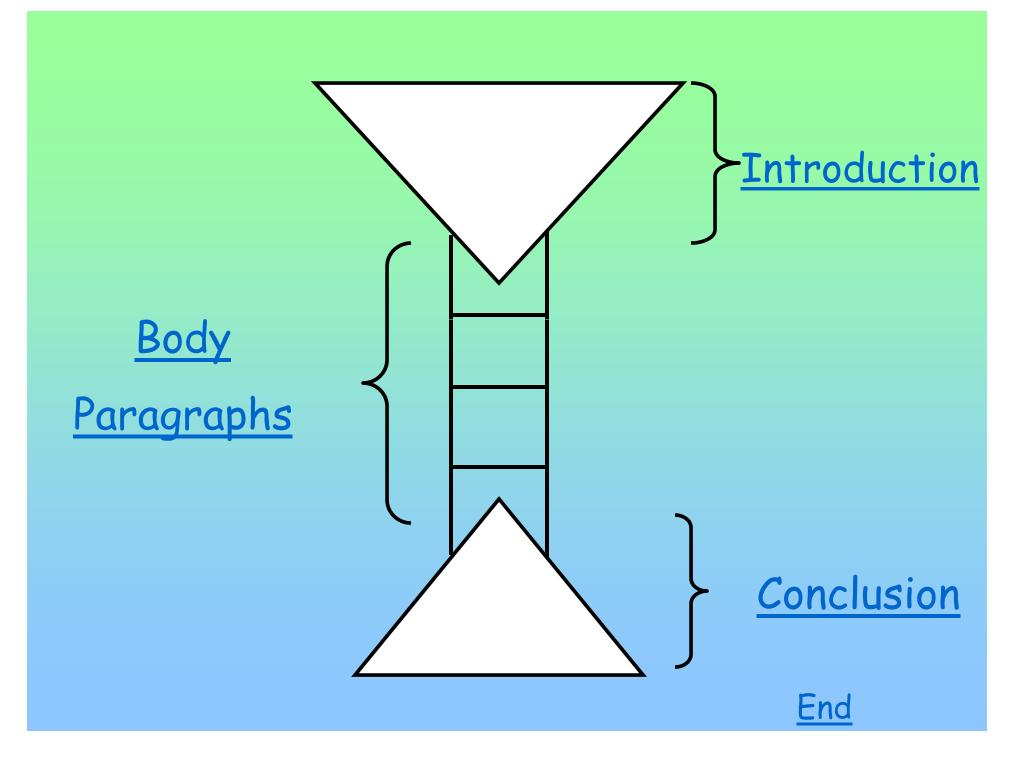
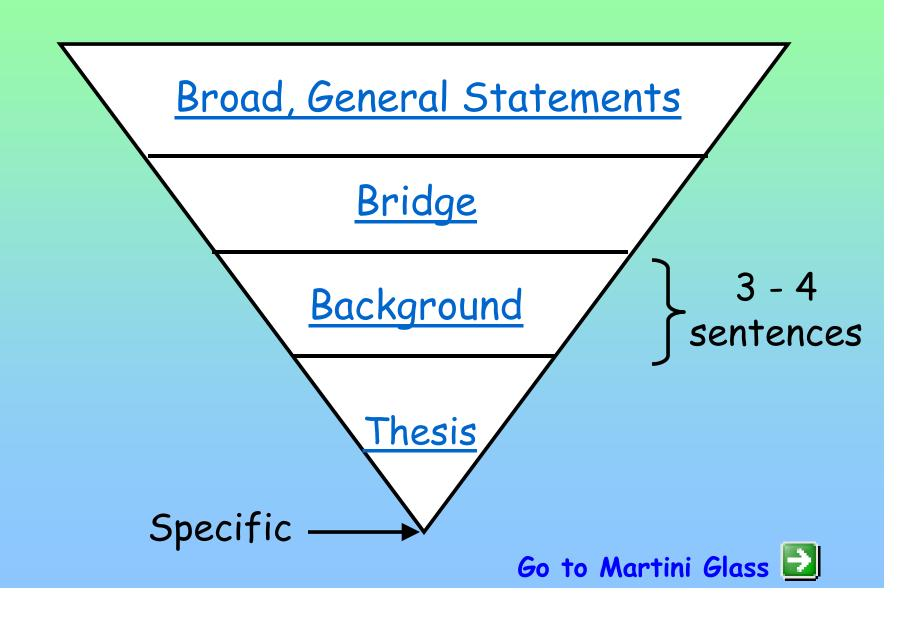
Suggestions For Writing An Essay Martini Glass Style

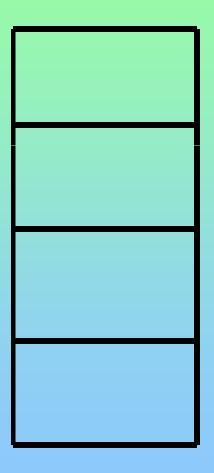




Introduction



Body Paragraphs

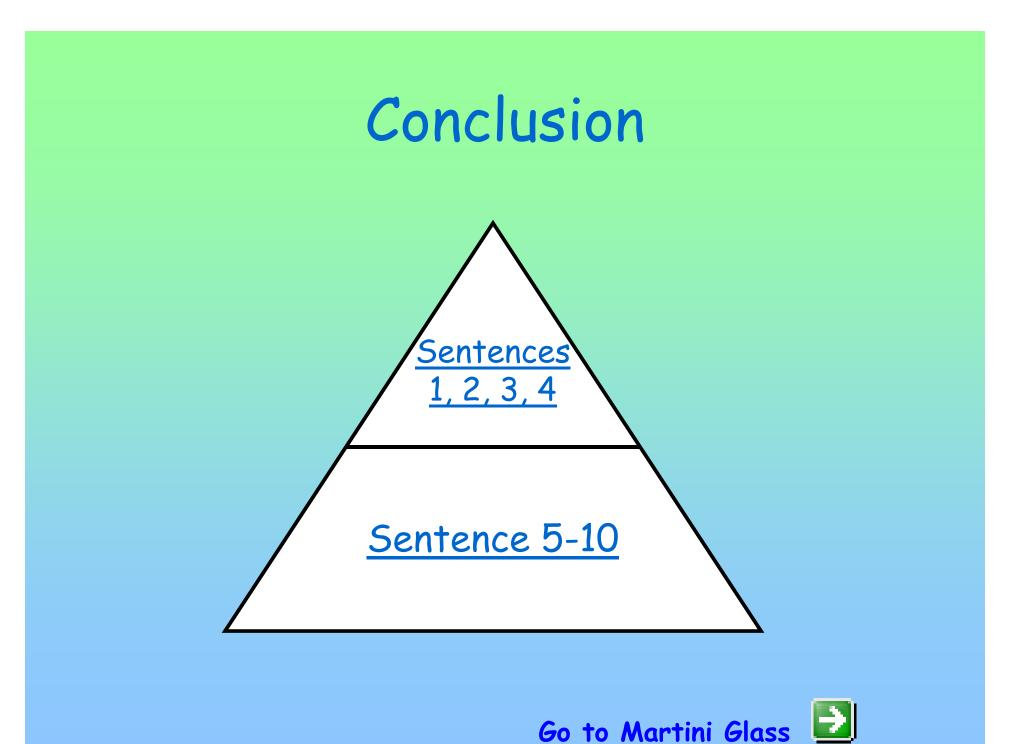


How to write the paragraph









Broad, General Statements

- Sentences # 1, 2, and 3:
- Start essay with 3 to 4 broad, general statements that are in some way related to the thesis of your paper
- Relate the essay's opening statements to real world issues

Back to "Introduction"



Bridge

- Sentence # 4:
- Connect broad, general opening statements to author and <u>Title</u>
- Underline <u>Title</u> for novels and plays
- Use quotation marks around "Title" of poems, short stories, or essays

Back to "Introduction"



Background

- Sentences # 5, 6, 7:
- Write 3 4 sentences that provide a <u>concise</u> <u>summary</u> of relevant plot, character and setting details
- Create a <u>foundation</u> that introduces characters and events your paper will analyze in detail

Back to "Introduction"



Thesis Statement

- Sentence # 8:
- An opinion statement linked <u>directly</u> to the book being analyzed that is the central focus of the entire essay.
- Thesis = the point that your essay will prove



Topic Sentences

- <u>Topic sentence</u>: Phrase as <u>OPINION</u> statements related to your thesis & to the literary work(s) your essay is examining
 - Link topic sentences DIRECTLY to the book being analyzed (by naming a character or the author)
- AVOID phrasing topic sentences as an abstract generalization about "people" or "you."



Pinpoint

- <u>Pinpoint</u>: is a set up for a quotation or for a concrete detail
 - Establish the CONTEXT of the quotation/example that will be used
 - Provide a mini plot summary: briefly describe the plot events that lead up to the quotation
 - Identifies who is speaking or thinking or commenting in the forthcoming quotation
 - -2-5 sentences in length

Quotes & Concrete Details

- <u>Quote/Concrete Detail</u>: Evidence that helps prove your thesis
 - Make sure it relates to your topic sentence & thesis
 - Limit yourself to 1 2 well chosen quotes maximum per body paragraph

Commentary

- -5-7 sentences minimum
- Explain the meaning or significance of the quotation
- Connect quotation or specific example back to your thesis
- Write about your thesis <u>directly</u> in every body paragraph
- Avoid referring to the quote as a "quote;" better to say: passage, statement, excerpt, or describe the character's thought, idea or what he/she "expresses"



Conclusion Sentences 1, 2, 3, 4

• Emphasize your main points & echo your thesis statement.

• Try writing at least one sentence about each of your body paragraphs

 Connect your main points directly to your thesis statement.

Avoid repeating your thesis word for word.

Go to "Sentence 5-10"



Conclusion Sentences 5 - 10

- Make a Leap: Connect thesis to Larger, Real-Life Issues
- <u>Explain how the thesis of your essay or a key issue</u> in the story/novel/play your paper is about or <u>relates to</u> real life, to real people, to real issues facing humanity.
- Link the story's themes, conflicts, issues, hardships, and struggles to the real life struggles people face today or have faced throughout time.
- Use phrases like

"Like (character's name), we all face...." "As (Author's Last Name's) story shows, people throughout time have had to face "

Go to "Reminders on Conclusions"



Reminders on Conclusions

- No QUOTES in a conclusion
- Mention the author(s) OR "Title(s)" OR character(s) at least once
- No need to repeat ALL authors and titles
- Think "BIG PICTURE" or "REAL LIFE" as you end your paper
- A 2 4 sentence conclusion is TOO SHORT!!!!!



Essay Do's & Don'ts

- Avoid all uses of: I, me, my, you, your
- Avoid the following "announcing" phrases:
 - "this shows"
 - "in conclusion"
- Do NOT use the words: essay, thesis, quote
- Be careful using: it, this, that

##